









DESCRIPTION

The Wyndham Grand Orlando Bonnet Creek is a one-of-a-kind experience with the compelling local flavor of Orlando. Here you will find dedicated service, relaxing surroundings and thoughtful touches you expect from Wyndham — on a grand scale. Guest rooms are comfortable and refined... dining experiences are crafted by expert chefs... and artfully appointed lounges and public areas invite you to linger.

The Blue Harmony Spa and the adjacent Rees Jones designed championship Waldorf Astoria Golf Club are the signature resort amenities. A zero-entry themed pool is the focal point of the outdoor experience. Steps from the lower lobby, the pool will invite adults and families to enjoy Florida's finest weather year-round. The outdoor spas are also a gathering point for guests to enjoy.

The resort is surrounded on three sides by the Walt Disney World® Resort and only a few miles from Universal Studios®, SeaWorld® and all the other attractions Orlando has to offer, the hotel is nestled on woodlands and part of the Bonnet Creek Resorts area. Our location is just off Epcot Drive, making easy access to Interstate 4 and the Osceola Parkway.

LOCATION

Surrounded on each side by the Walt Disney World® Resort and just off Epcot Drive making easy access to Interstate 4 and the Osceola Parkway.

- Orlando International Airport: 20 Minutes
- Kissimmee Gateway Airport: 5 Minutes
- Tampa International Airport: 70 Minutes

GUEST ROOMS

King Bedded Rooms:	98
Double Bedded Rooms:	206
King Bunk Family Room:	42
Double Bunk Family Room:	42
Parlor Suites:	1C
Junior Presidential Suite:	1
Presidential Suite:	1
TOTAL:	400

MEETING SPACE

The Wyndham Grand Orlando Resort Bonnet Creek is an oasis and a productive destination for hosting small meetings to mid-size conferences. Surrounded by green fairways and blue waters of our lake, the resort features 32,000 square feet of flexible indoor and outdoor meeting and event space for getting inspired, dreaming brighter and celebrating life's accomplishments.

The exceptional event and meeting spaces, stylish décor, natural beauty and cutting-edge technology are perfect whether you are planning a board meeting for 10 to an awards gala for 400.

GOLF

The Reese Jones-designed championship golf course was designed by Rees Jones and measures 7,108 yards with a slope of 139 and a rating of 74.6. This Central Florida premiere golf course staff schedules PGA certified instruction, golf pro shop, tournaments and choice reserved tee times exclusive to Wyndham Grand Orlando guests.

WEDDINGS

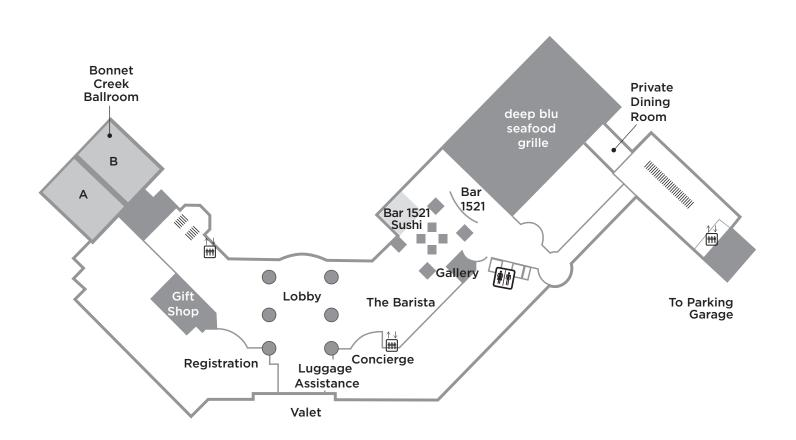
Our skilled on-site wedding planners will help to plan the perfect Orlando destination wedding, with exquisite indoor and outdoor venues available, complimented by catering and culinary experts.



LOBBY LEVEL



Lobby Level	Square Feet	Dimensions	Banquet Rounds of 10	Reception	Classroom	Theatre	Conference	Hollow Square	U-Shape	Crescent Round
deep blu seafood grille	6124	varies	152	350	n/a	n/a	n/a	n/a	n/a	n/a
Private Dining Area	540	24' x 25'	22	50	n/a	n/a	11	10	10	n/a
Bar 1521	4330	varies	n/a	300	n/a	n/a	n/a	n/a	n/a	n/a
Bonnet Creek Ballroom Foyer	585	15' x 39'	n/a	60	n/a	n/a	n/a	n/a	n/a	n/a
Bonnet Creek Ballroom	3500	68.3' x 51.2' x 18'	290	350	145	385	84	84	100	204
Bonnet Creek Ballroom A	1550	30.3' x 51.2' x 18'	125	155	65	170	35	35	44	90
Bonnet Creek Ballroom B	1950	38.1' x 51.2' x 18'	160	195	80	215	47	47	40	114
Bonnet Creek Terrace	923	88.75' x 10.4'	n/a	100	n/a	n/a	n/a	n/a	n/a	n/a



LOWER LEVEL

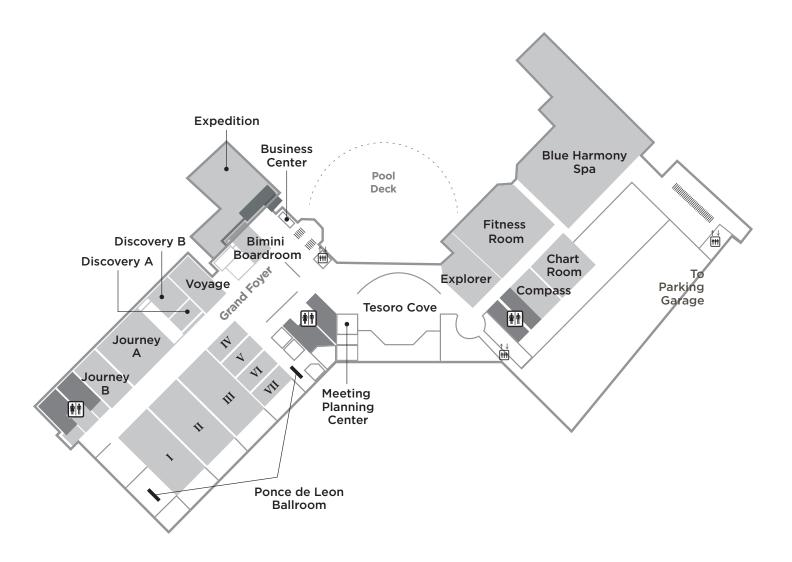


Ground Level	Square Feet	Dimensions	Banquet Rounds of 10	Reception	Classroom	Theatre	Conference	Hollow Square	U-Shape	Crescent Rounds
Ponce de Leon Ballroom	7950	122' x 62'	660	795	340	882	n/a	n/a	n/a	463
Ponce de Leon I	1910	31' x 62'	150	190	80	210	45	45	55	111
Ponce de Leon II	1910	31' x 62'	150	190	80	210	45	45	55	111
Ponce de Leon III	1910	31' x 62'	150	190	80	210	45	45	55	111
Ponce de Leon IV	420	15 x 28	35	42	20	45	10	10	12	24
Ponce de Leon V	420	15' x 28'	35	42	20	45	10	10	12	24
Ponce de Leon VI	436	16' x 28'	36	44	20	48	14	10	12	25
Ponce de Leon VII	436	16' x 28'	36	44	20	48	14	10	12	25
Ponce de Leon IV-VII	1736	268' x 62'	140	174	72	190	42	42	50	100
Ponce de Leon Foyer	2250	125' x 18'	n/a	250	n/a	n/a	n/a	n/a	n/a	n/a
Ponce de Leon Foyer I	550	31' x 18'	n/a	60	n/a	n/a	n/a	n/a	n/a	n/a
Ponce de Leon Foyer II	550	31' x 18'	n/a	60	n/a	n/a	n/a	n/a	n/a	n/a
Ponce de Leon Foyer III	550	31' x 18'	n/a	60	n/a	n/a	n/a	n/a	n/a	n/a
Ponce de Leon Foyer IV	550	31' x 18'	n/a	60	n/a	n/a	n/a	n/a	n/a	n/a
Ponce de Leon Registration Desk	156	20' x 8'	n/a	n/a	n/a	n/a	5	n/a	n/a	n/a
Grand Foyer	3260	83' x 42'	n/a	326	n/a	n/a	n/a	n/a	n/a	n/a
Grand Registration Desk	450	20' x 25'	n/a	n/a	n/a	n/a	n/a	n/a	n/a	n/a
Journey Room	2419	38' x 63'	200	240	100	269	58	58	69	141
Journey A	1560	38' x 41'	130	156	65	170	35	35	45	90
Journey B	800	35' x 22'	65	80	30	80	20	20	22	45
Expedition	2115	56' x 37'	176	210	90	235	50	50	60	120
Expedition Terrace	277	14.4' x 19.2'	n/a	35	n/a	n/a	n/a	n/a	n/a	n/a
Discovery	702	39' x 18'	50	70	30	70	18	18	20	n/a
Discovery A	300	18' x 17'	25	30	12	30	6	6	9	n/a
Discovery B	428	18' x 22'	35	40	18	40	10	10	12	n/a
Voyage	820	22' x 36'	50	80	40	80	24	24	24	n/a
Ceiling Height on all above				19' m	ax ceiling height					
Bimini Boardroom	480	26' x 17'	n/a	n/a	n/a	n/a	12	n/a	n/a	n/a
Bimini Foyer	642	varies	30	70	n/a	n/a	n/a	n/a	n/a	n/a
Explorer	745	25' x 28'	60	75	30	80	18	18	21	n/a
Compass	487		40	50	20	54	12	12	14	n/a
Chart Room	520		40	50	22	58	12	12	15	n/a
Tesoro Cove	4600	54' x 72'	315	430	n/a	n/a	n/a	n/a	n/a	n/a

^{*}These are max numbers that do not contain any AV or staging

LOWER LEVEL

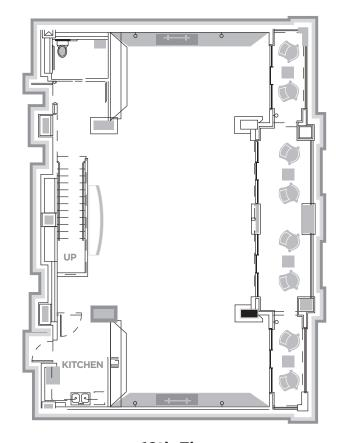




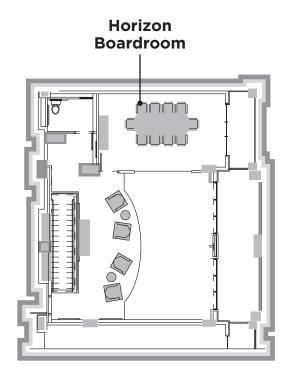
12TH FLOOR



Executive Level	Square Feet	Dimensions	Banquet Rounds of 10	Reception	Classroom	Theatre	Conference	Hollow Square	U-Shape
Horizon Boardroom	304	14' x 22'	n/a	n/a	n/a	n/a	10	n/a	n/a
Horizon	1600	29' x 54'	50	80	50	120	25	25	30
Parlor Rooms (10 Units)	407	31' x 13'	20	35	14	30	12	12	12
(12th and 14th Floor- all furn. removed)									



12th Floor



14th Floor



